My Arabic Sentences Workbook 1b (Source: Madinah Arabic Reader Book 1)


Name:

Date:

Trace and write the sentences below.



This is a boy.



This is a boy.



My Arabic Sentences Workbook 1b (Source: Madinah Arabic Reader Book 1)

Name:			

Trace and write the sentences below.

Date:



This is a doctor.

هال طبیب	هال طبیب

This is a doctor.




My Arabic Sentences Workbook 1b (Source: Madinah Arabic Reader Book 1)

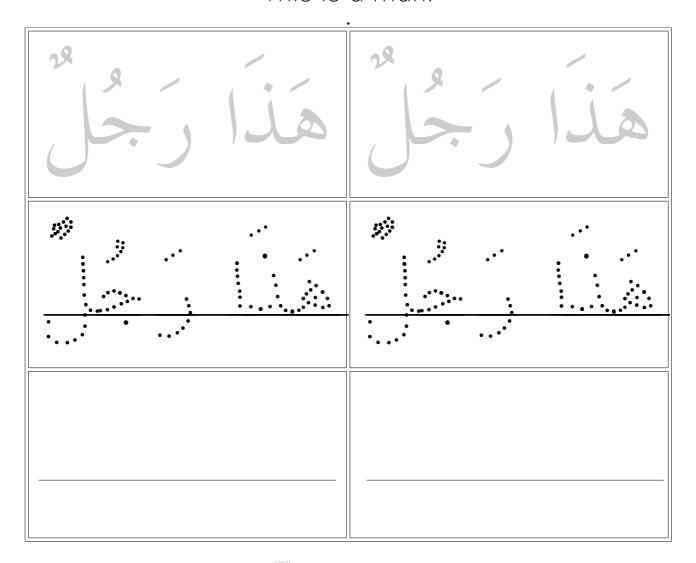
Name:

Date:

Trace and write the sentences below.



This is a man.



This is a man.



My Arabic Sentences Workbook 1b (Source; Madinah Arabic Reader Book 1)

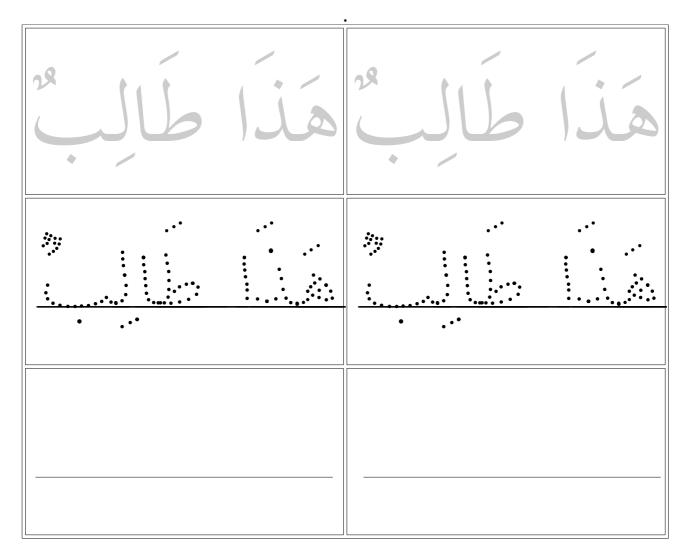
N	ame:	
14	anne.	

Date:

Trace and write the sentences below.



This is a student.



This is a student.




My Arabic Sentences Workbook 1b

(Source: Madinah Arabic Reader Book 1)

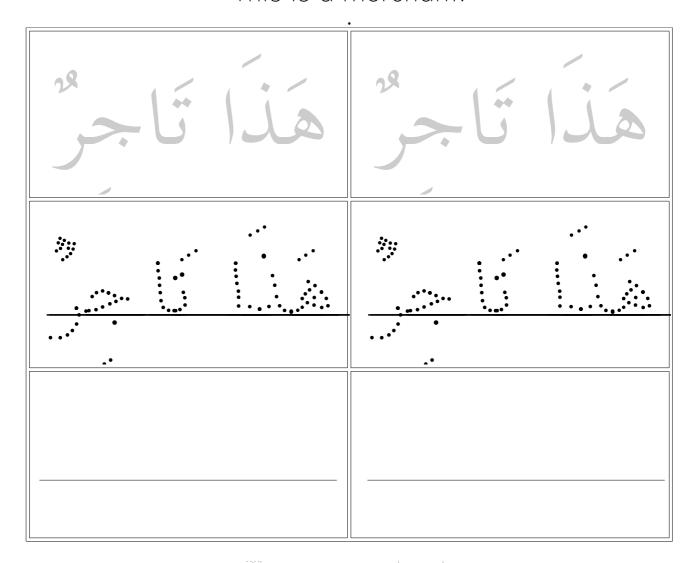
Name:					
	NI	_	_	_	
	IV	а	m	-	-

Date:

Trace and write the sentences below.



This is a merchant.



This is a merchant.



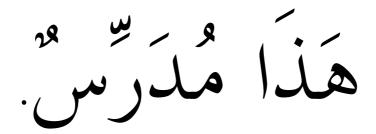
My Arabic Sentences Workbook 1b

(Source: Madinah Arabic Reader Book 1)

Name:

Date:

Trace and write the sentences below.



This is a teacher.

هادا مادرس	هادا مادرس
	** **

This is a teacher.



My Arabic Sentences Workbook 1b

(Source: Madinah Arabic Reader Book 1)

N	ame:	
1.7	anne.	

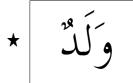
Review:

Match the correct words by drawing a line from \bullet (the dot) to \star (the star).

boy

man

merchant.



My Arabic Sentences Workbook 1b (Source: Madinah Arabic Reader Book 1)

Name:	
Date:	
Vocabulary	
1. boy	
2. doctor	
3. man	
4. student	
5. merchant	
6. teacher	

